Traffic-Related Fatalities Involving Law Enforcement Officers

Crashes Involving Violations of "Move Over and Slow Down" Between 2015-2019







Traffic Related Fatalities From 2015-2019

- During the period from 2015-2019, there were a total of 249 fatalities related to traffic.
 - 26 of those crashes involved a violation of each of those state's "Move Over and Slow Down" laws



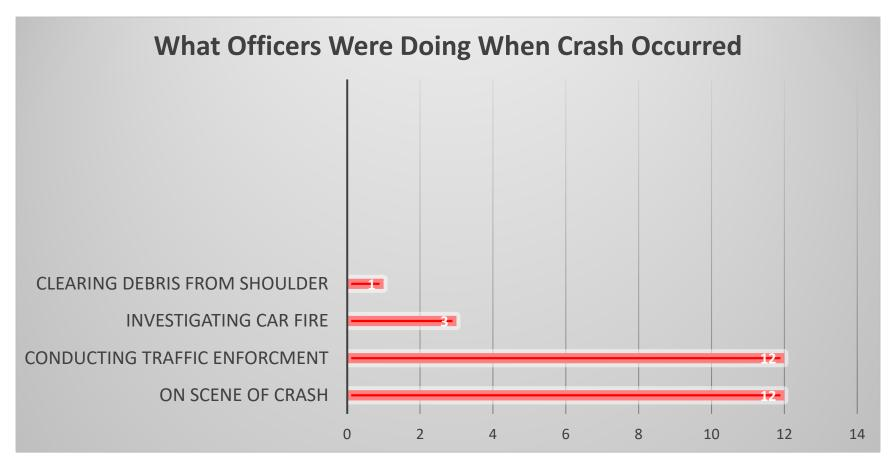
"Move Over" Crashes by Agency Type

- There were 26 confirmed cases that involved a violation of the "Move Over and Slow Down"
 - State/Highway Patrol=12
 - Municipal/County=10
 - Sheriff's Offices=3
 - Tribal Agency=1





Circumstances of "Move Over" Violations





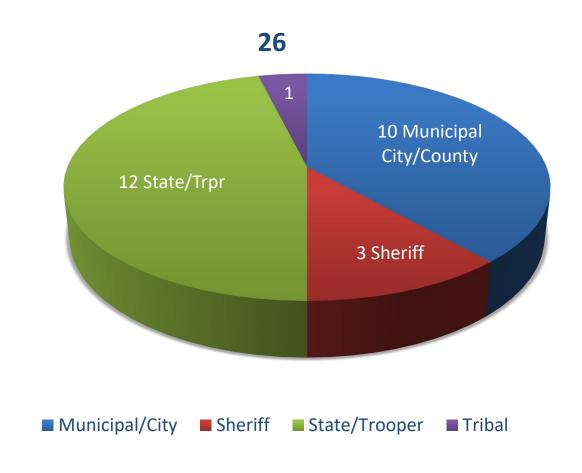
Impairment and Distraction

- 11 of the crashes involved impaired drivers
- **5** involved confirmed distracted drivers



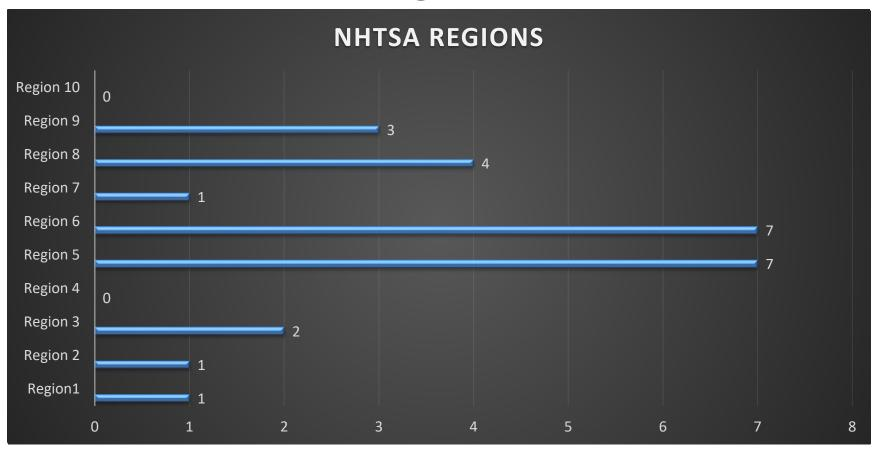


"Move Over" Crashes By Agency Type



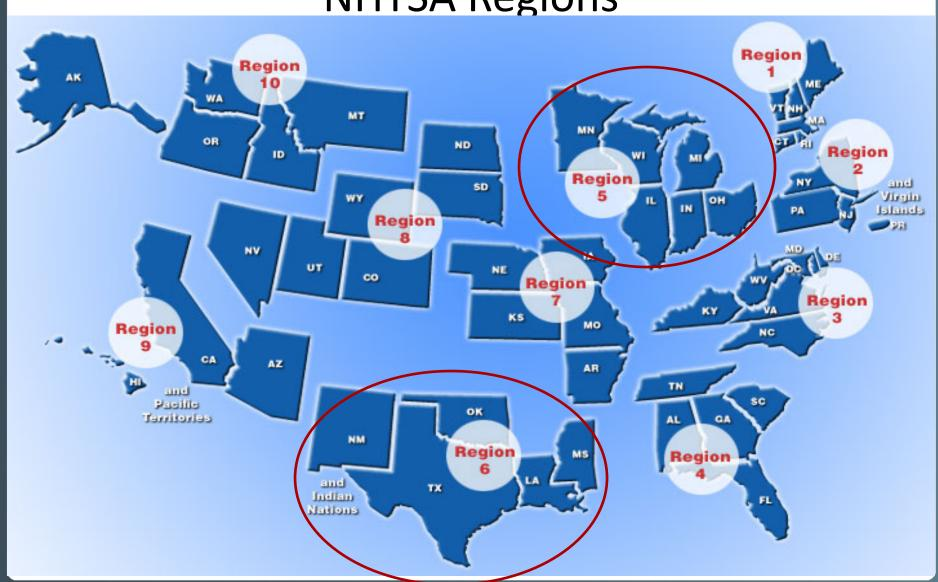


"Move Over" Crashes by NHTSA Regions





NHTSA Regions





Key Take-aways

- 46% of the crashes involved officers on the scene of an existing crash
- 46% of the crashes occurred while officers were engaged in traffic enforcement
- 42% of the crashes involved impaired drivers





Solutions

- Learn and employ the TIMs principles of crash scene management and safety.
- Require reflective bright colored clothing to have officers stand out.
- Work with other first responders to coordinate scenes and use vehicle and variable message boards to create safety zones.